4516 KIRKWOOD HWY | WILMINGTON, DE 19808

FULLY LEASED



PROPERTY HIGHLIGHTS

- LARGE BILLBOARD SIZED TENANT SIGNAGE AVAILABLE
- ONSITE DART BUS STATION
- GREAT VISIBILITY ON KIRKWOOD HWY.
- HIGH TRAFFIC KIRKWOOD HWY. LOCATION
- 45,092 VPD
- 100 YARDS EAST OF SIGNALIZED RT. 2/RT. 7 INTERSECTION WITH A COMBINED 93,750 VPD

DEMOGRAPHICS	1 MILE	3 MILES	5 MILES
EST. POPULATION 2019	13,117	69,357	180,964
EST. DAYTIME POP. 2019	9,305	72,320	168,245
EST. HOUSEHOLDS 2019	5,389	29,024	72,471
EST. AVG. HH INCOME 2019	\$81,759	\$86,356	\$94,123

KIRKWOOD HIGHWAY (RT. 2) TRAFFIC COUNT: 45,092 *DELDOT 2018 LIMESTONE ROAD (RT. 7) TRAFFIC COUNT: 48,561 *DELDOT 2018

FUSCOMANAGEMENT.COM



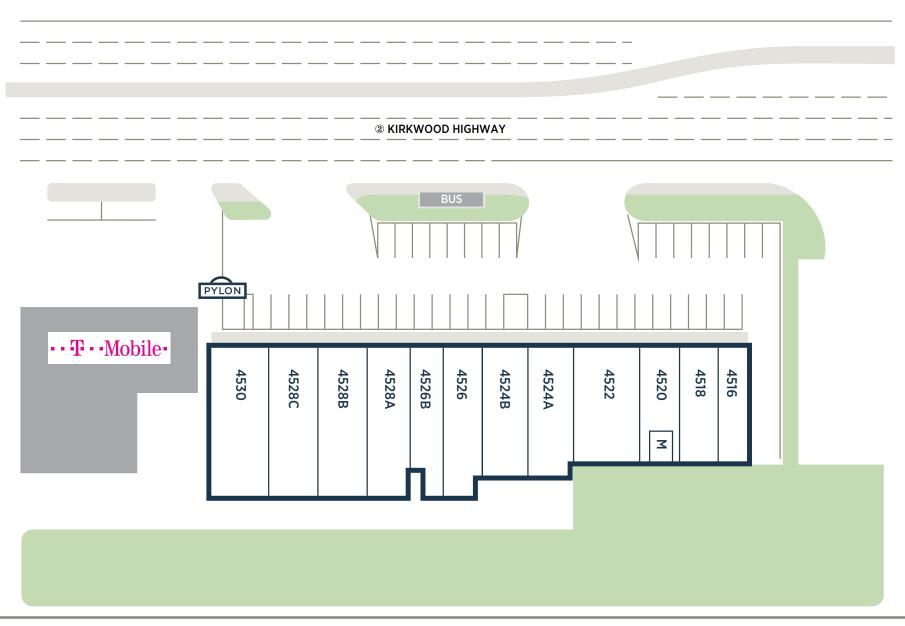
CONTACT

PAT GIOFFRE

pat@gioffrecommercialrealty.com MAIN 302.223.5225 DIRECT 302.373.5636

GIOFFRE COMMERCIAL REALTY

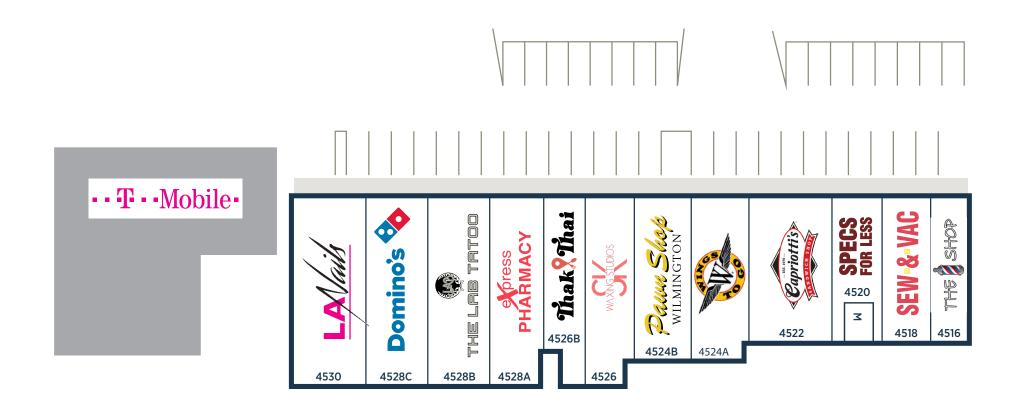
gioffrecommercialrealty.com



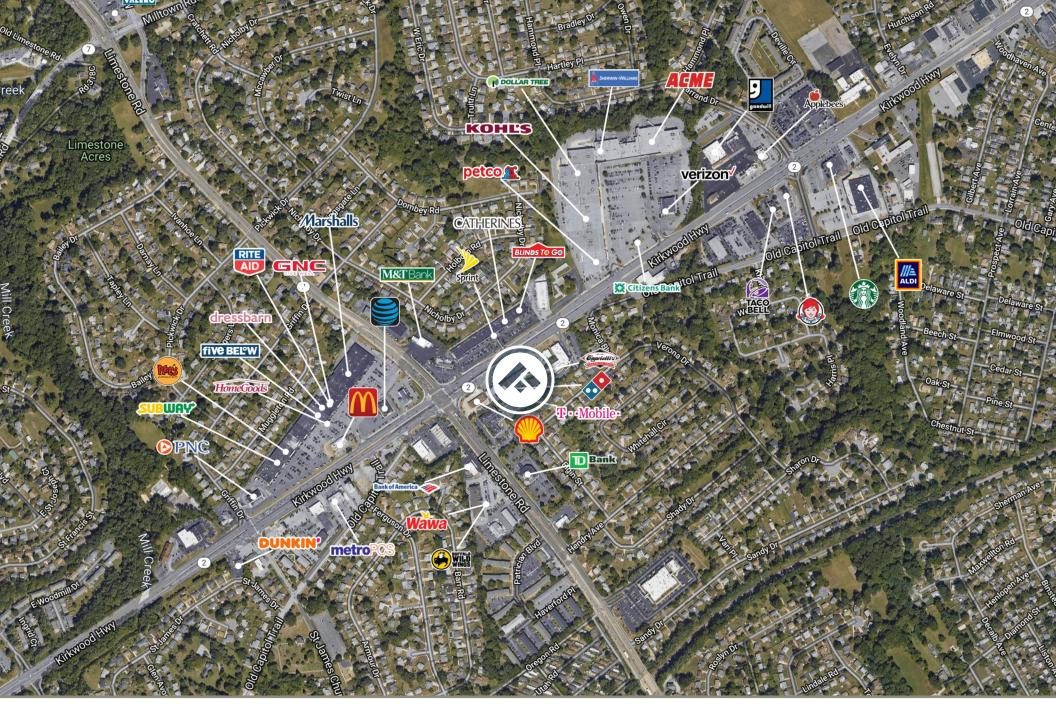
4516	PARKLYNN BARBER	500 SF	4522 CAPRIOTTIS	1,800 SF	4526 SK WAXING	1,360 SF	4528B THE LAB	1,800 SF
4518	SEW & VAC	1,000 SF	4524A WINGS TO GO	1,505 SF	4526B THAK THAI	1,100 SF	4528C DOMINOS	1,800 SF
4520	SPECS FOR LESS	2,000 SF	4524B PAWN SHOP WILMINGTON	1,471 SF	4528A EXPRESS DISCOUNT PHARMACY	1,500 SF	4530 LA NAILS	2,000 SF







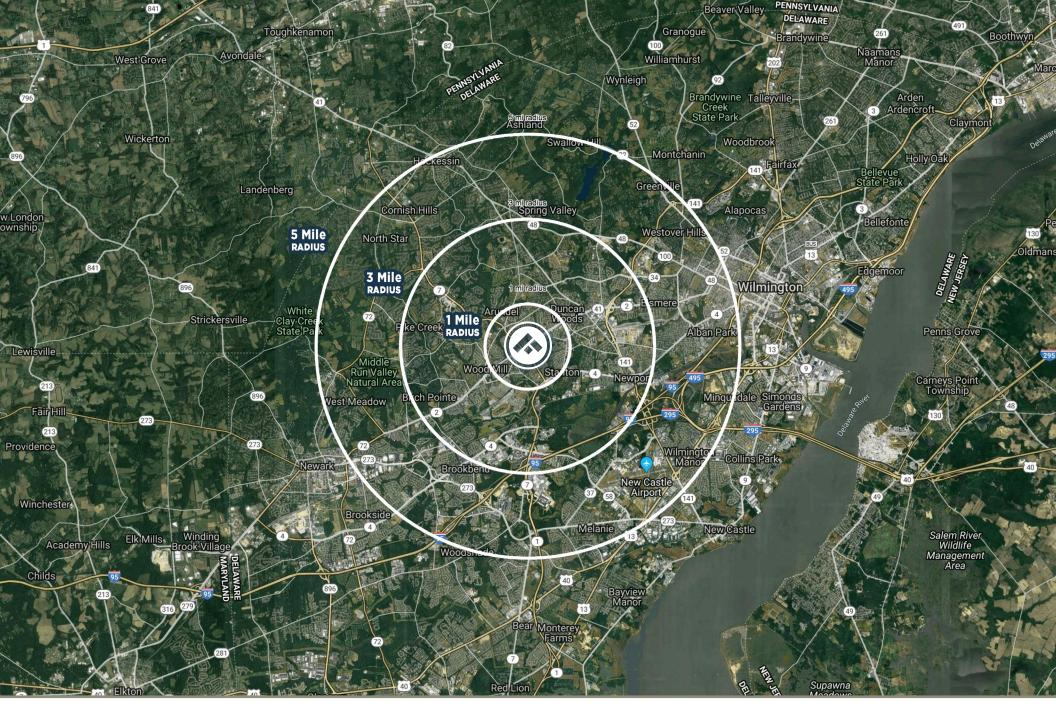




























Delivering Great Space to Delaware Business Since 1965

NO WARRANTY OR REPRESENTATION, EXPRESS OR IMPLIED, IS MADE AS TO THE ACCURACY OF THE INFORMATION CONTAINED HEREIN, AND THE SAME IS SUBMITTED SUBJECT TO ERRORS, OMISSIONS, CHANGE OF PRICE, RENTAL OR OTHER CONDITIONS, PRIOR SALE, LEASE OR FINANCING, OR WITHDRAWAL WITHOUT NOTICE, AND OF ANY SPECIAL LISTING CONDITIONS IMPOSED BY OUR PRINCIPALS NO WARRANTIES OR REPRESENTATIONS ARE MADE AS TO THE CONDITION OF THE PROPERTY OR ANY HAZARDS CONTAINED THEREIN OR ARE ANY TO BE IMPLIED